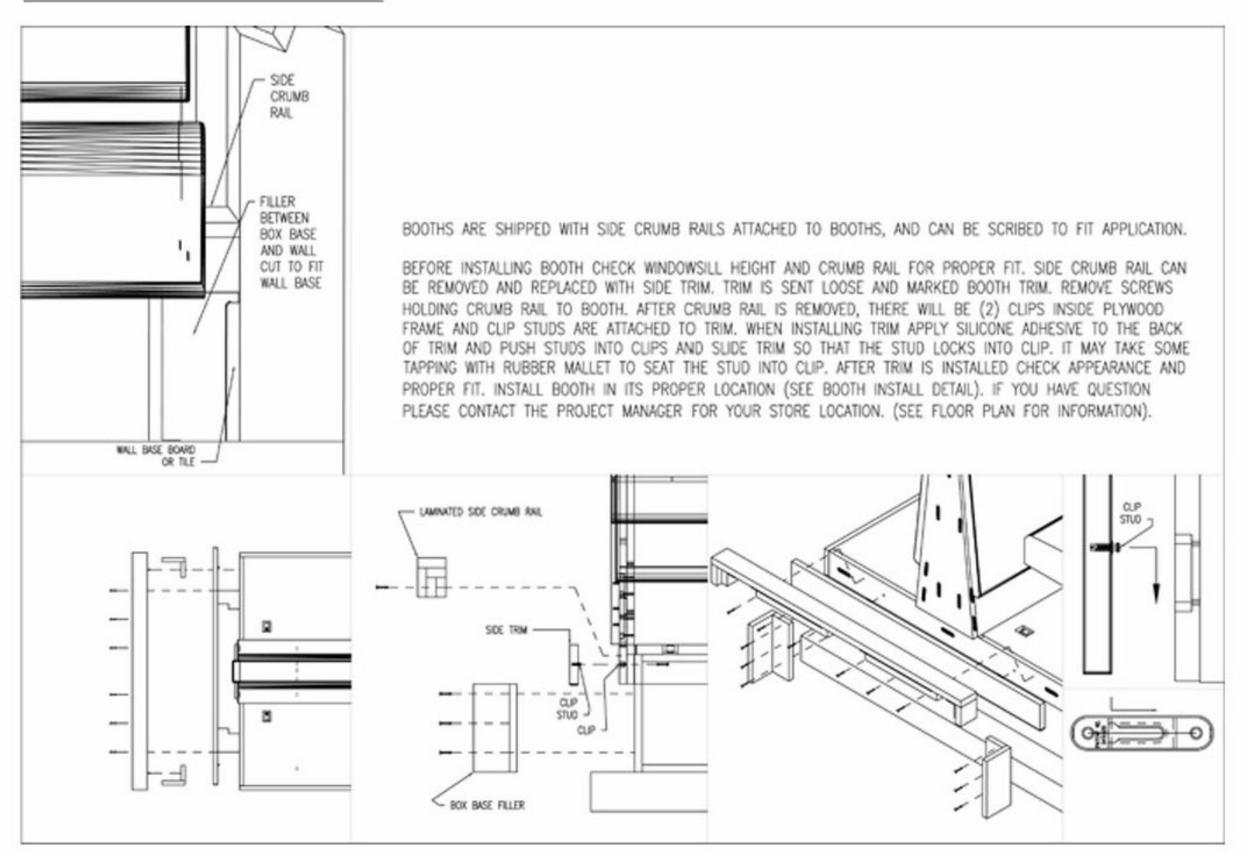
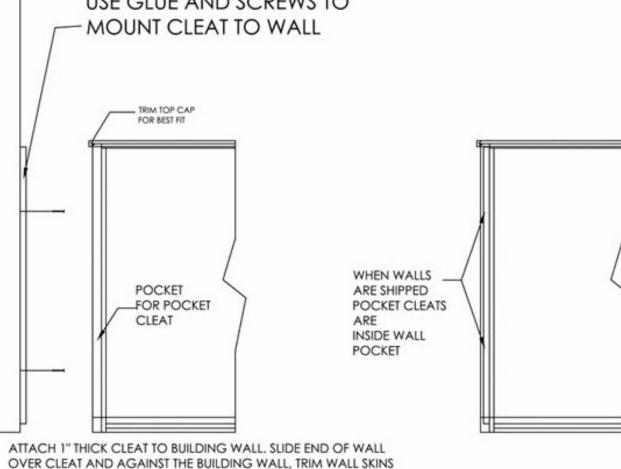
Arena Box Base Booth

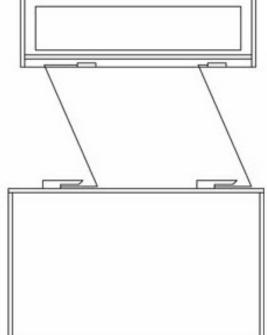


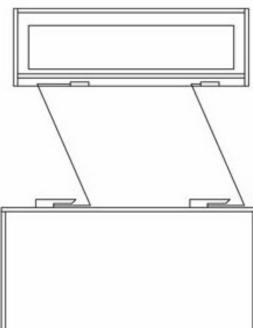
Pocket Cleat **USE GLUE AND SCREWS TO** - MOUNT CLEAT TO WALL



Pinch Cleat

PINCH CLEATS ARE USED TO CONNECT WALLS TOGETHER, AND TO HOLD DECOR ON WALLS CLEATS ARE CONSTRUCTED TO FIT APPLICATION. A POCKET IS CREATED ON ONE PART WITH A CONNECTING STUD. THE CLEAT IS MOUNTED TO AN ADJOINING SURFACE. GLUE SHOULD BE ADDED AFTER PARTS HAVE BEEN CHECKED FOR PROPER FIT. PARTS SHOULD PULL TOGETHER PROVIDING A TIGHT FITTED JOINT. SOME PINCH CLEATS ARE SHIPPED LOOSE AND LOCATED IN POCKET TAPPED OR SCREWED TO CONNECTING STUD. REMOVE CLEAT MEASURE OUT LOCATION AND INSTALL.





Metro Box Base Booth

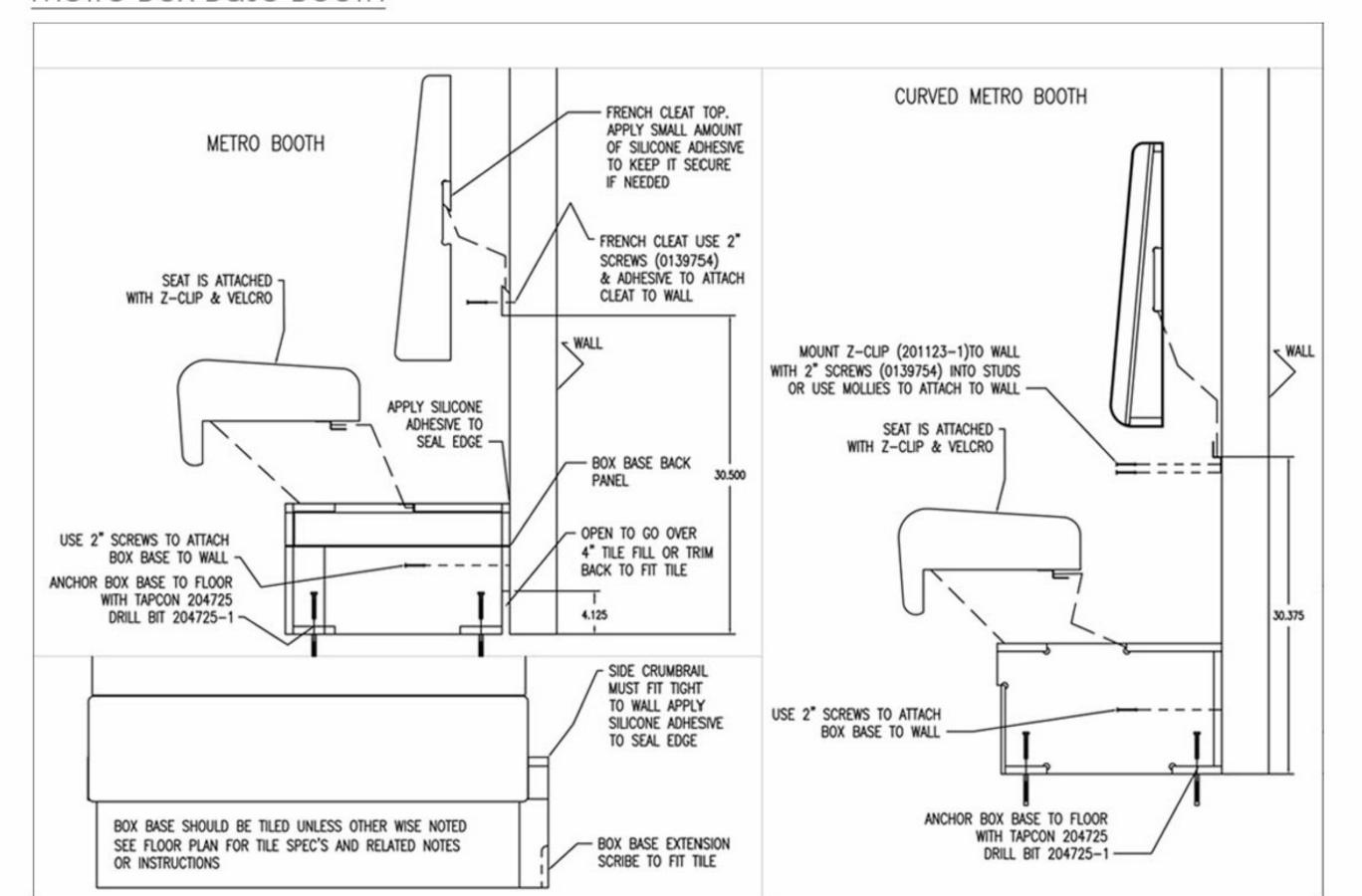
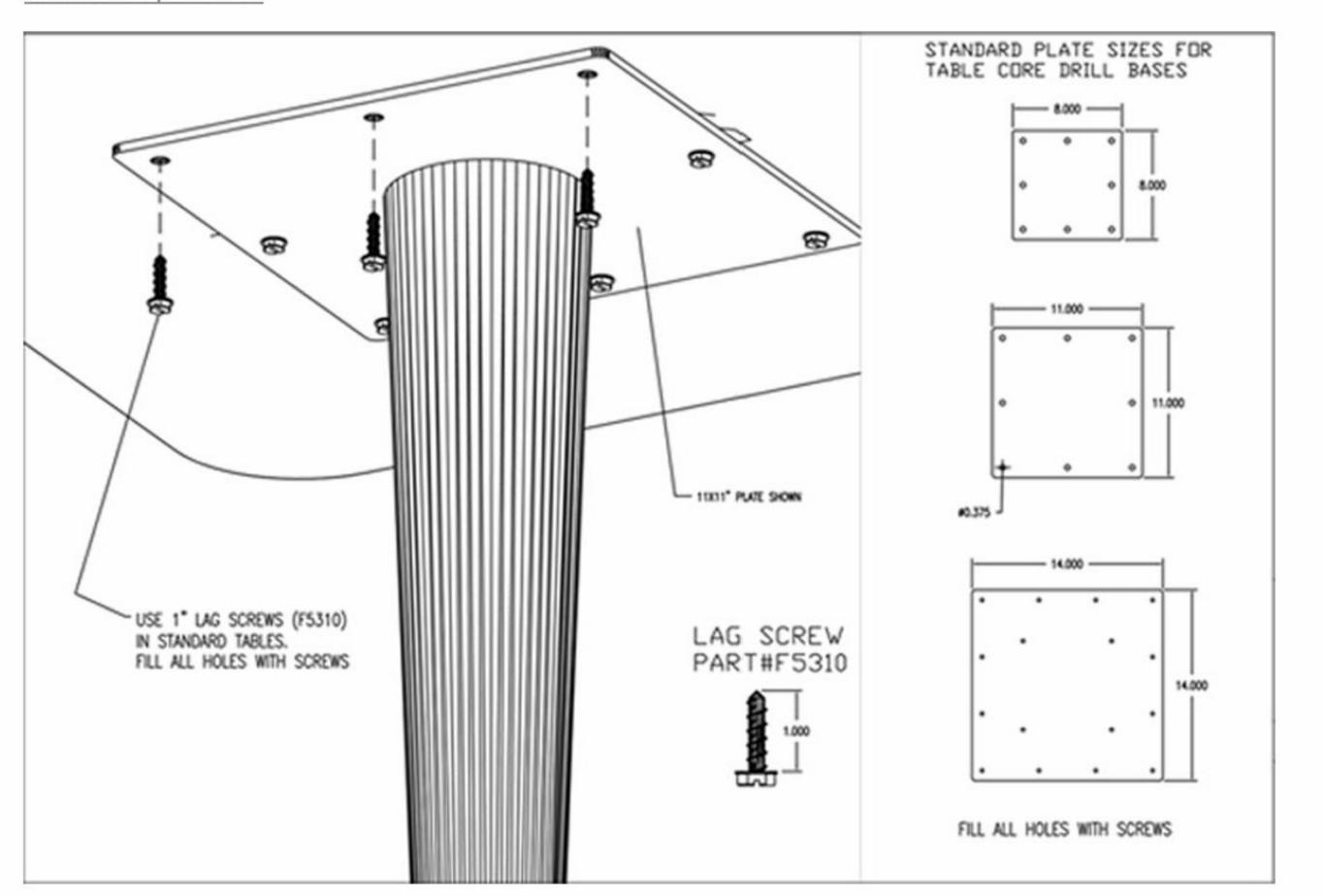


Table Top Steel

TO MAKE THE FIT FLUSH AGAINST BUILDING WALL.





CHARTER HOUSE HOLDINGS, LLC 500 East 8th Street, Suite 1000 Holland, MI 49423-3715

Phone: 616.399.6000 Fax: 616.399.8396 www.gotochi.com

This drawing contains proprietary information BY CHi. Unauthorized use or reproduction is prohibited without expressed written consent of CHi.

IMPORTANT NOTES

. WRITTEN DIMENSIONS HAVE PRECEDENCE OVER SCALE IN ALL CASES.

2. THE GENERAL CONTRACTOR MUST VERIFY ALL BUILDING DIMENSIONS, EQUIPMENT, FURNITURE PLACEMENT, UTILITY LOCATIONS, AND CONDITIONS AT THE JOB SITE.

3. THE GENERAL CONTRACTOR MUST NOTIFY CHI OF ALL DISCREPANCIES AND/OR REQUIRED ADJUSTMENTS PRIOR TO STARTING WORK.

4. DO NOT SCALE OFF PLANS. CALL YOUR CHI PROJECT MANAGER TO VERIFY ANY QUESTIONABLE DIMENSIONS (616) 399.6000

5. ALL DIMENSIONS ARE FOR DESIGN INTENT ONLY.

6. CHARTER-HOUSE HAS PREPARED THESE DOCUMENTS AS ACCURATELY AS POSSIBLE WITH THE ARCHITECTURAL INFORMATION PROVIDED. DUE TO LACK OF ACCURATE AND AND COMPLETE DIMENSIONED ARCHITECTURAL PLANS, OWNER UNDERSTANDS THAT ADJUSTMENTS TO THE FINAL LOCATIONS OF EQUIPMENT AND/OR FURNITURE PLACEMENT MAY BE REQUIRED AT THE OWNER'S EXPENSE DUE TO DISCREPANCIES BASED ON ACTUAL JOB SITE DIMENSIONS AND CONDITIONS.

7. REFER TO ARCHITECTURAL OR ENGINEER DRAWINGS FOR COMPLETE AND ACCURATE DIMENSIONS OF BUILDING

8. THESE CONTRACT DOCUMENTS AND THE INFORMATION THEY CONTAIN ARE THE PROPERTY OF CHARTER-HOUSE.

9. ALL CONTRACT DOCUMENTS MAY NOT BE COPIED, REPRODUCED, USED OR IMPLEMENTED IN ANY WAY, IN PART OR IN WHOLE, WITHOUT THE EXPRESS WRITTEN CONSENT OF CHARTER-HOUSE.

10. ANY UNAUTHORIZED USE OF THESE PLANS WILL RESULT IN PAYMENT DUE FOR SERVICES RENDERED BY CHARTER-HOUSE.

11. ANY DEVIATIONS FROM THESE DRAWINGS FOR ANY REASON SHALL NOT BE DONE WITHOUT CONSENT OF CHARTER-HOUSE IN ADVANCE, IN WRITING, CHARTER-HOUSE IS NOT RESPONSIBLE FOR DEVIATIONS, CHANGES, ADDITIONS, OR DELETIONS NOT REVIEWED AND APPROVED IN ADVANCE BY CHARTER-HOUSE.

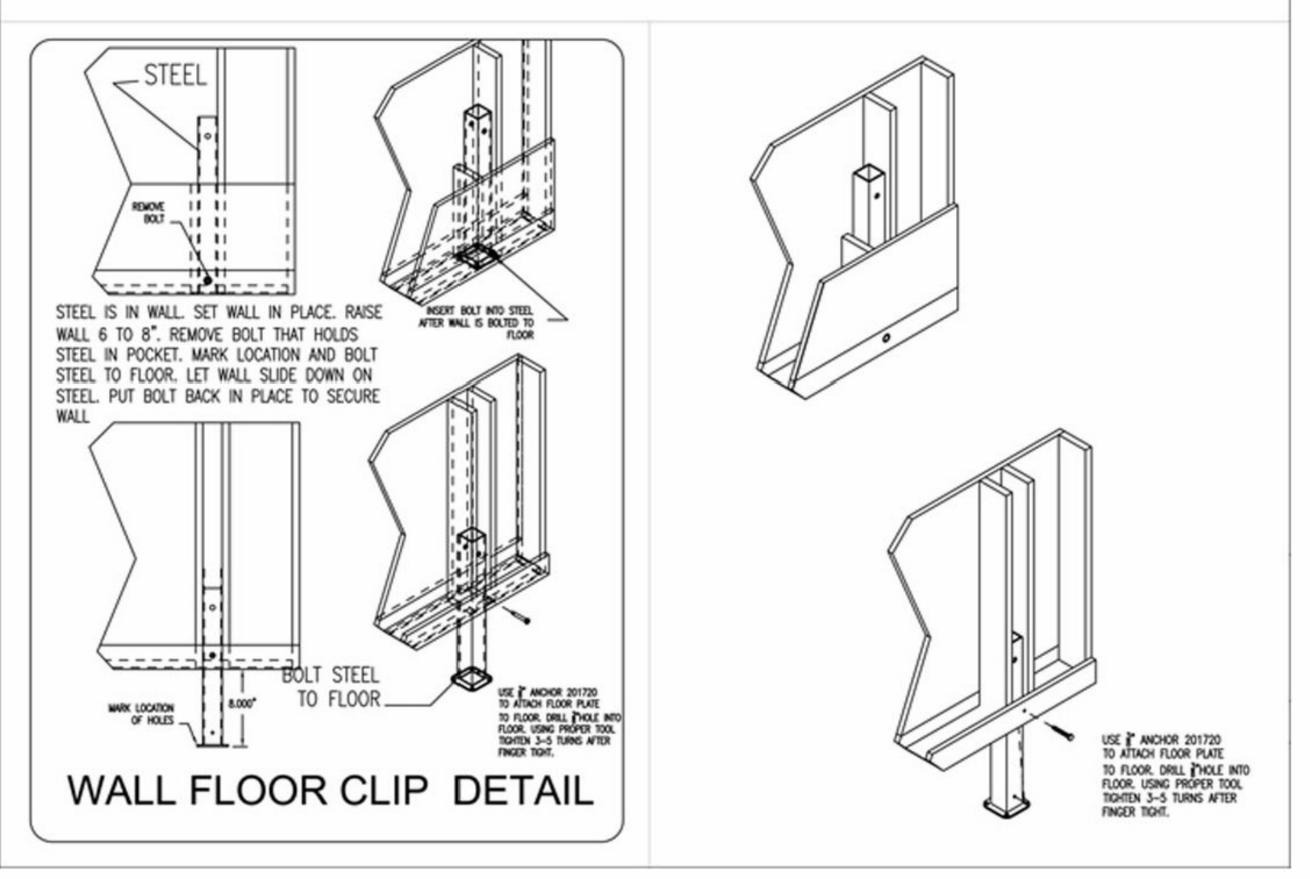
12. THESE DOCUMENTS REFLECT EQUIPMENT ORDERED OF DATE SHOWN BELOW.

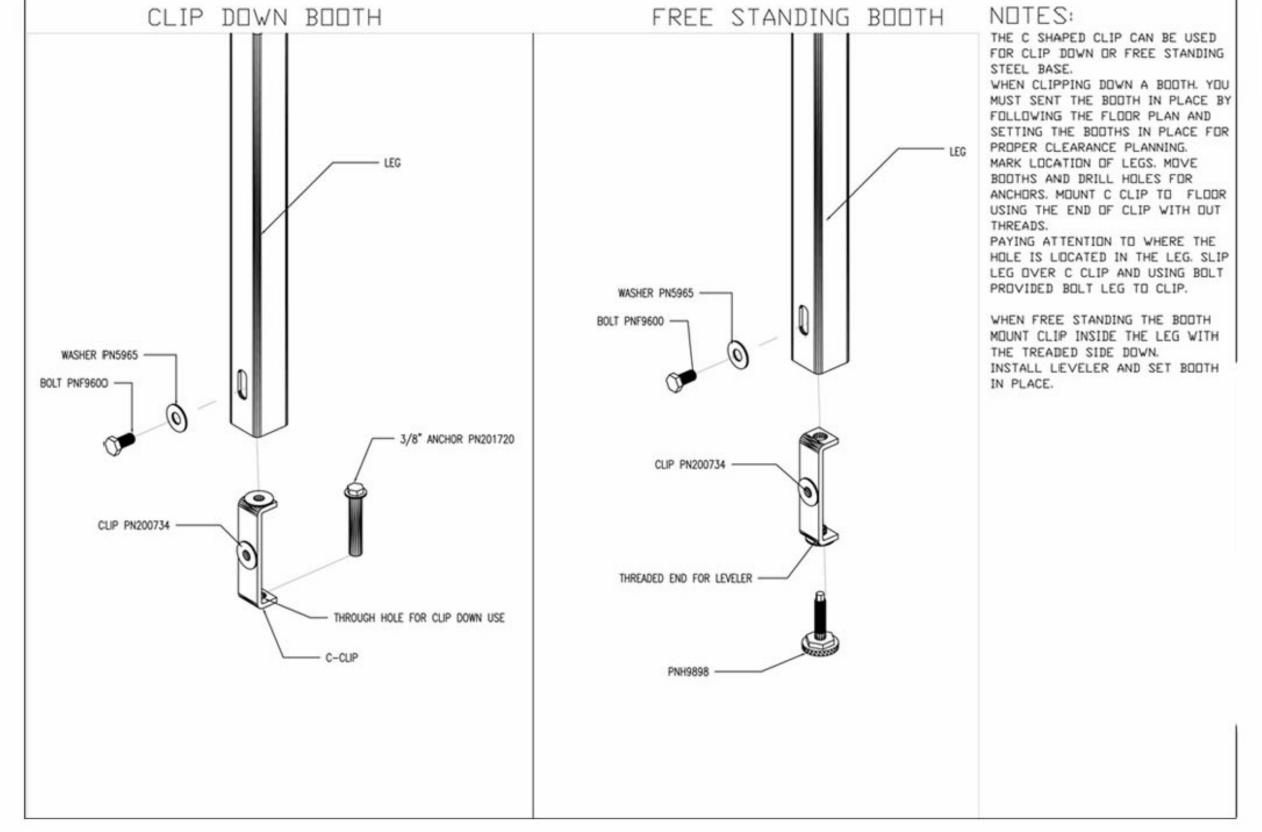
INSTALLATION INSTRUCTIONS

ARENA- METRO **BOOTHS & TABLES**

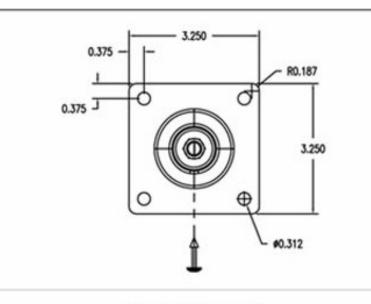
SHEET NO:

Floor Clip Wall

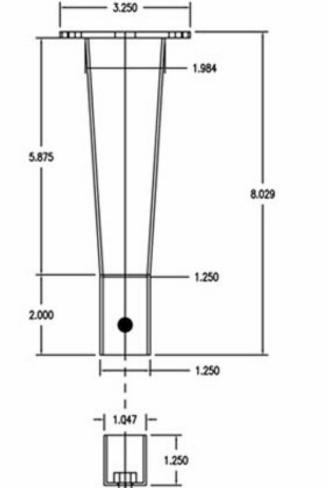


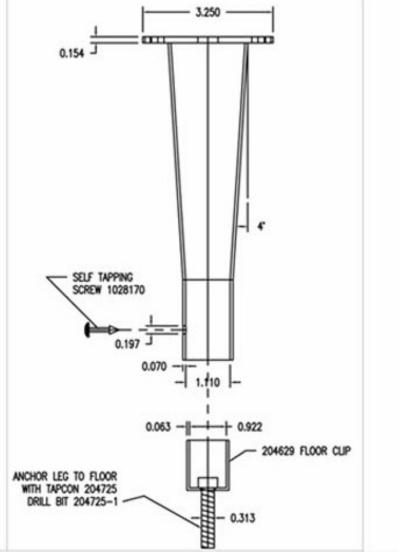


Floor ClipRound Leg

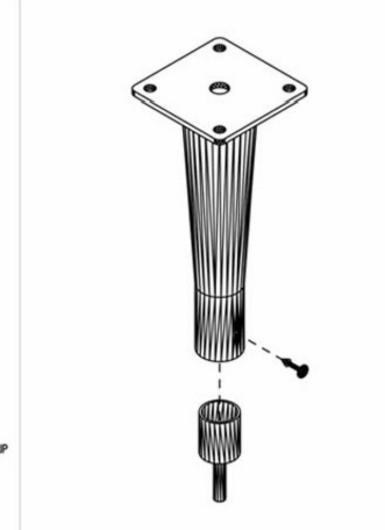


FLOOR CLIPPED LEG CHECK FLOOR PLAN FOR PROPER PLACEMENT OF UNIT. MARK LOCATION ON FLOOR. DRILL (DRILL BIT 204725-1) HOLE FOR TAPCON (204725). MOUNT MALE END (204629) TO FLOOR SLIDE LEG OVER FLOOR CLIP AND INSERT





SCREW (1028170) TO HOLD UNIT IN PLACE.

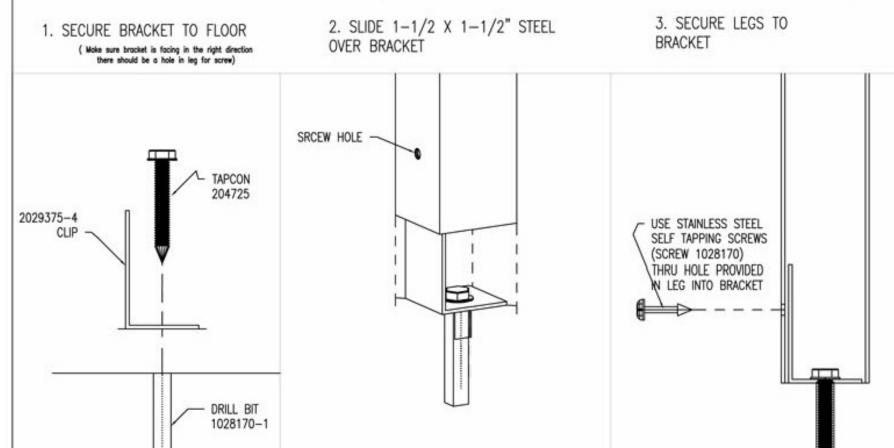


Bimini Floor Clip Steel

Bolt-down Table/Chair Steel

USE § ANCHOR 201720
TO ATTACH FLOOR PLATE
TO FLOOR. DRILL § HOLE INTO
FLOOR. USING PROPER TOOL
TIGHTEN 3-5 TURNS AFTER
FINGER TIGHT.

SET UNIT IN PLACE MARK LOACTION OF LEG DRAW X FROM CORNER TO CORNER OF SQUARE DRILL HOLE (DRILL BIT 1028170-1) ANCHOR CLIP TO FLOOR (CLIP 202973-4) WITH TAPCON (204725)



Floor Clip Square Steel for Implist/Response/Fuze Booths

CHARTER HOUSE HOLDINGS, H.C.

CHARTER HOUSE HOLDINGS, LLC 500 East 8th Street, Suite 1000 Holland, MI 49423-3715

Phone: 616.399.6000 Fax: 616.399.8396 www.gotochi.com

This drawing contains proprietary information BY CHi.
Unauthorized use or reproduction is prohibited without
expressed written consent of CHi.

IMPORTANT NOTES

1. WRITTEN DIMENSIONS HAVE PRECEDENCE OVER SCALE IN ALL CASES.

2. THE GENERAL CONTRACTOR MUST VERIFY ALL BUILDING DIMENSIONS, EQUIPMENT, FURNITURE PLACEMENT, UTILITY LOCATIONS, AND CONDITIONS AT THE JOB SITE.

3. THE GENERAL CONTRACTOR MUST NOTIFY CHI OF ALL DISCREPANCIES AND/OR REQUIRED ADJUSTMENTS PRIOR TO STARTING WORK.

4. <u>DO NOT SCALE OFF PLANS.</u>

CALL YOUR CHI PROJECT MANAGER TO VERIFY ANY

QUESTIONABLE DIMENSIONS (616) 399.6000

5. ALL DIMENSIONS ARE FOR DESIGN INTENT ONLY.

6. CHARTER-HOUSE HAS PREPARED THESE DOCUMENTS
AS ACCURATELY AS POSSIBLE WITH THE ARCHITECTURAL
INFORMATION PROVIDED. DUE TO LACK OF ACCURATE AND
AND COMPLETE DIMENSIONED ARCHITECTURAL PLANS,
OWNER UNDERSTANDS THAT ADJUSTMENTS TO THE FINAL
LOCATIONS OF EQUIPMENT AND/OR FURNITURE PLACEMENT
MAY BE REQUIRED AT THE OWNER'S EXPENSE DUE TO
DISCREPANCIES BASED ON ACTUAL JOB SITE DIMENSIONS
AND CONDITIONS.

7. REFER TO ARCHITECTURAL OR ENGINEER DRAWINGS FOR COMPLETE AND ACCURATE DIMENSIONS OF BUILDING STRUCTURE.

8. THESE CONTRACT DOCUMENTS AND THE INFORMATION THEY CONTAIN ARE THE PROPERTY OF CHARTER-HOUSE.

9. ALL CONTRACT DOCUMENTS MAY NOT BE COPIED, REPRODUCED, USED OR IMPLEMENTED IN ANY WAY, IN PART OR IN WHOLE, WITHOUT THE EXPRESS WRITTEN CONSENT OF CHARTER-HOUSE.

10. ANY UNAUTHORIZED USE OF THESE PLANS WILL RESULT IN PAYMENT DUE FOR SERVICES RENDERED BY CHARTER-HOUSE.

11. ANY DEVIATIONS FROM THESE DRAWINGS FOR ANY REASON SHALL NOT BE DONE WITHOUT CONSENT OF CHARTER-HOUSE IN ADVANCE, IN WRITING. CHARTER-HOUSE IS NOT RESPONSIBLE FOR DEVIATIONS, CHANGES, ADDITIONS, OR DELETIONS NOT REVIEWED AND APPROVED IN ADVANCE BY CHARTER-HOUSE.

12. THESE DOCUMENTS REFLECT EQUIPMENT ORDERED OF

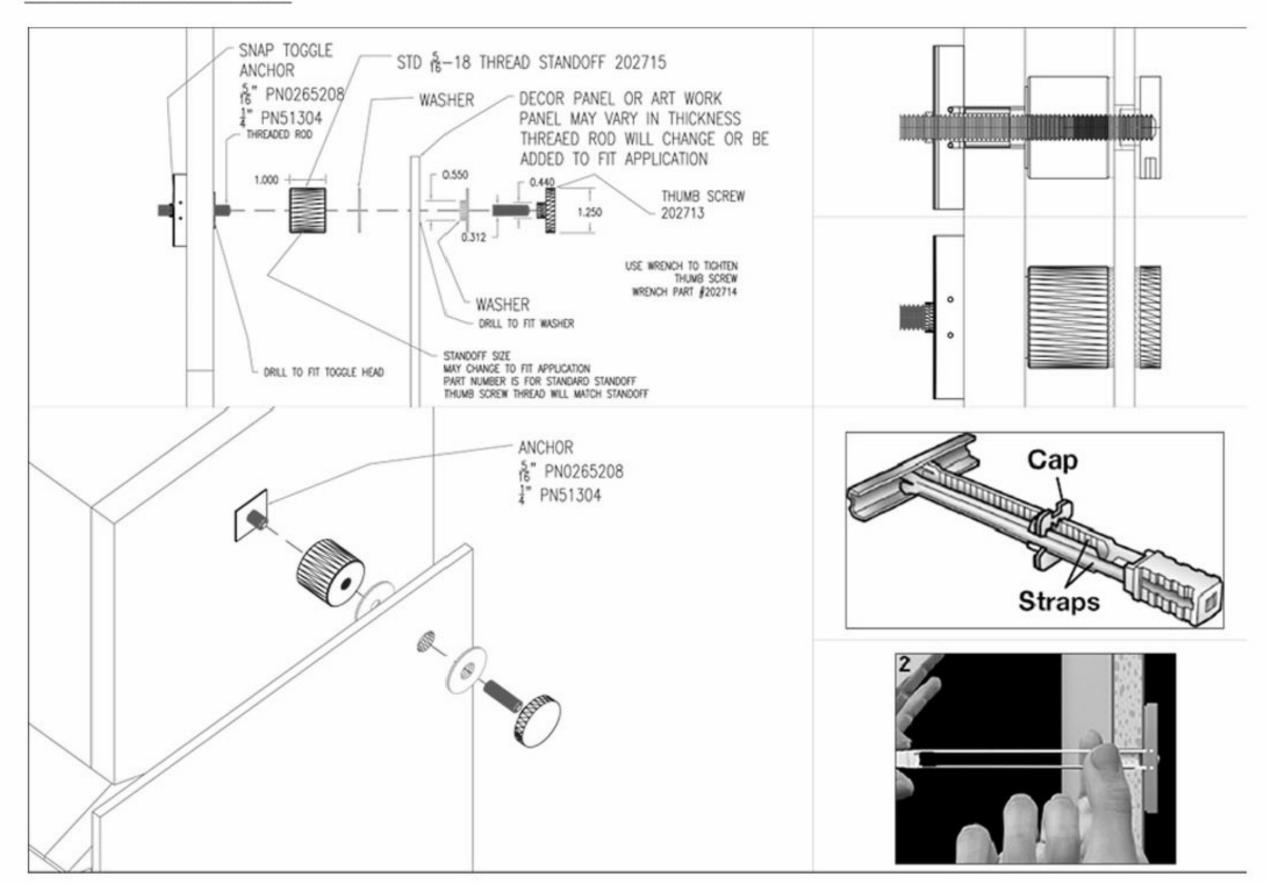
SHEET TITL

INSTALLATION INSTRUCTIONS

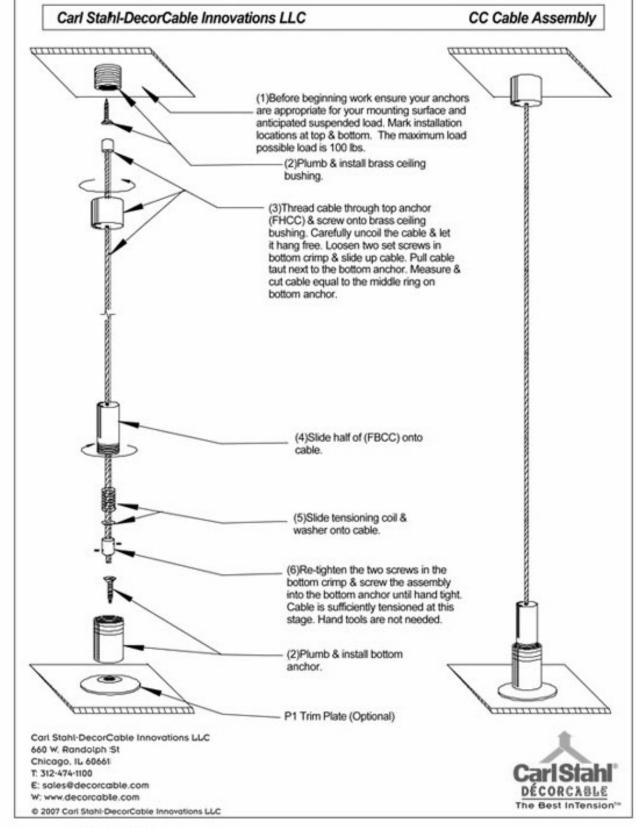
BOLT DOWN & FLOOR CLIP STEEL

SHEET NO

Decor Stand-Off



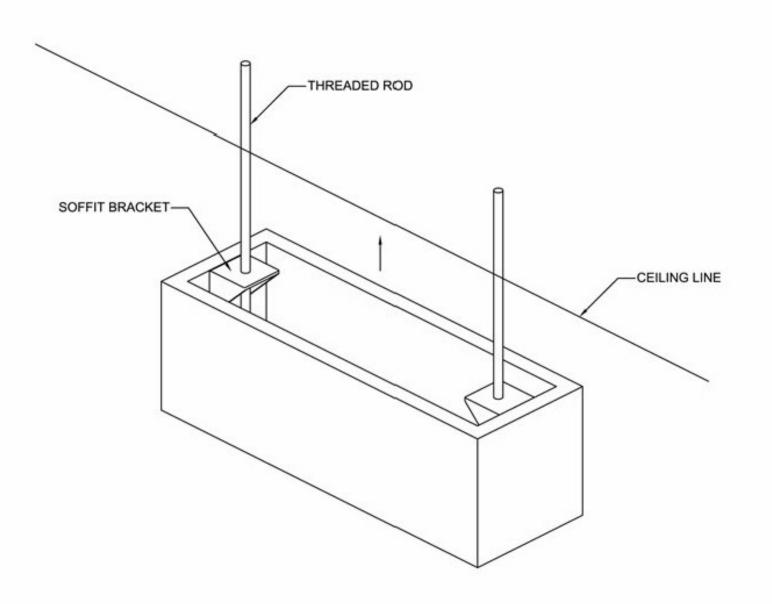
Decor Cable



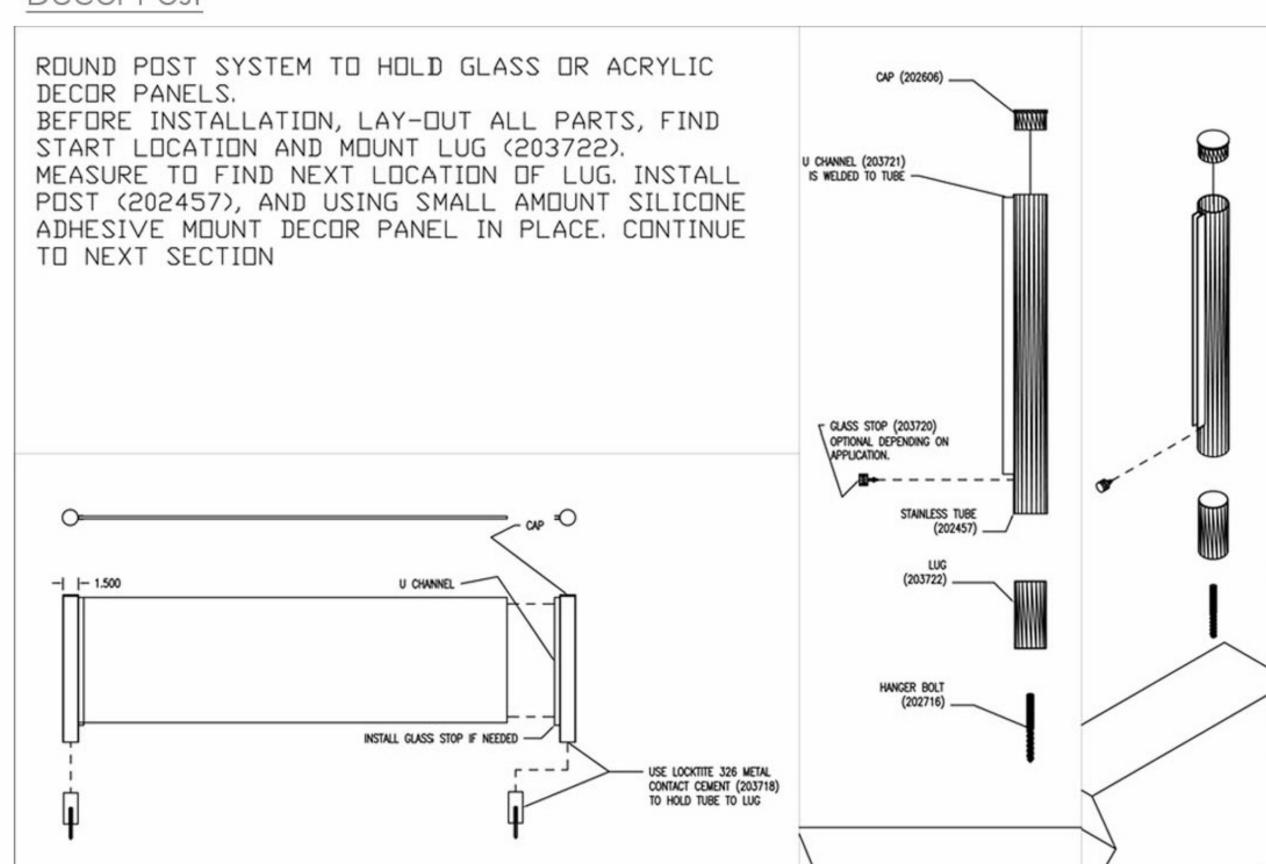
Hanging Soffit: Threaded Rod

1. CUT THREADED ROD TO NECESSARY LENGTH (SO ROD CAN REACH SOFFIT SUPPORTS IN CEILING) INSERT THREADED ROD INTO BRACKET IN THE TOP OF SOFFITS

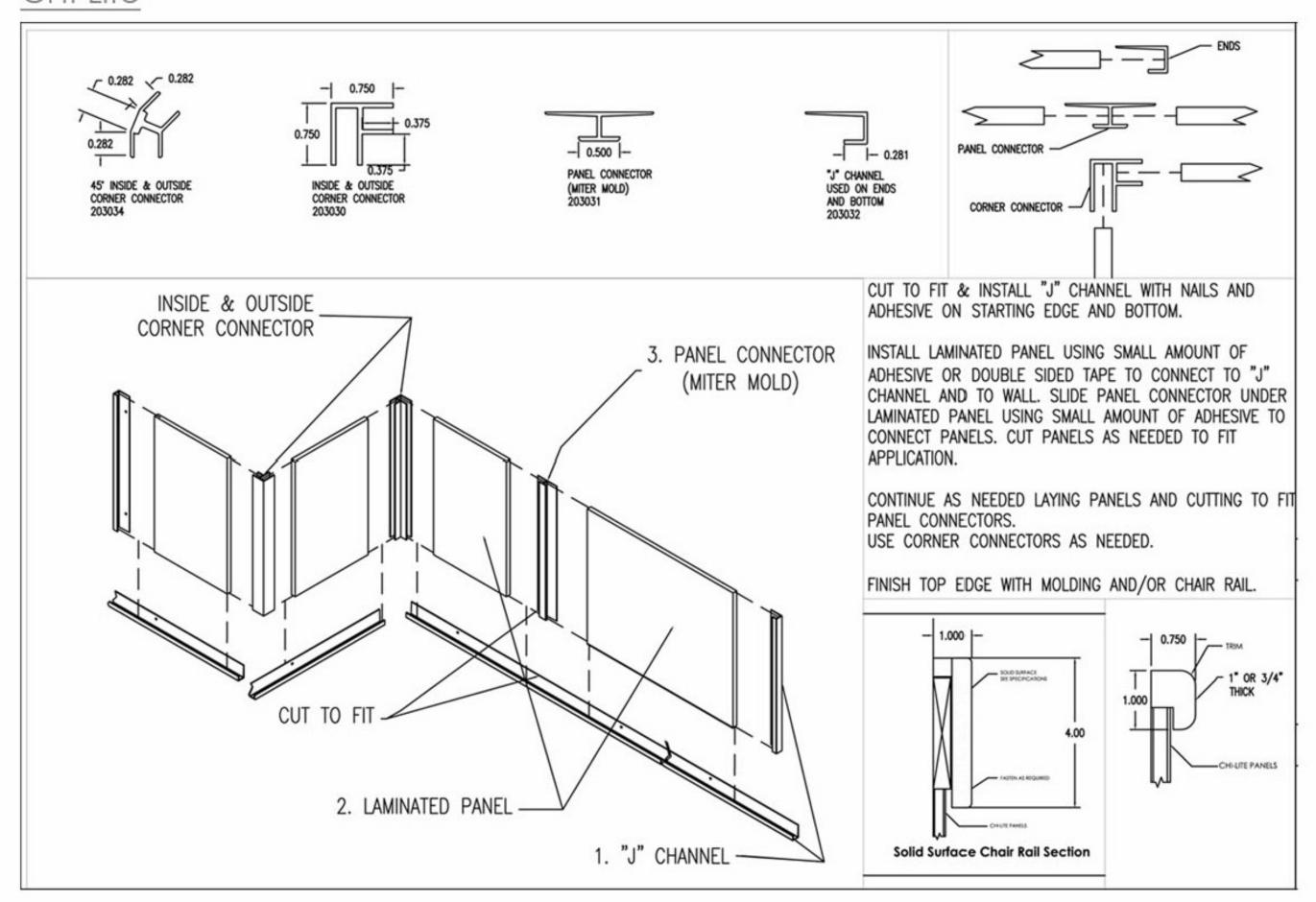
2. ATTACH SOFFIT TO CEILING W/ THREADED ROD (ATTACH TO PROVIDED UNI-STRUT, OR EXISING SUPPORTS IN CEILING)



Decor Post



CHi-Lite





CHARTER HOUSE HOLDINGS, LLC 500 East 8th Street, Suite 1000 Holland, MI 49423-3715

Phone: 616.399.6000 Fax: 616.399.8396 www.gotochi.com

This drawing contains proprietary information BY CHi. Unauthorized use or reproduction is prohibited without expressed written consent of CHi.

IMPORTANT NOTES

. WRITTEN DIMENSIONS HAVE PRECEDENCE OVER SCALE IN ALL CASES.

2. THE GENERAL CONTRACTOR MUST VERIFY ALL BUILDING DIMENSIONS, EQUIPMENT, FURNITURE PLACEMENT, UTILITY LOCATIONS, AND CONDITIONS AT THE JOB SITE.

3. THE GENERAL CONTRACTOR MUST NOTIFY CHI OF ALL DISCREPANCIES AND/OR REQUIRED ADJUSTMENTS PRIOR TO STARTING WORK.

4. DO NOT SCALE OFF PLANS.

CALL YOUR CHI PROJECT MANAGER TO VERIFY ANY QUESTIONABLE DIMENSIONS (616) 399.6000

5. ALL DIMENSIONS ARE FOR DESIGN INTENT ONLY.

6. CHARTER-HOUSE HAS PREPARED THESE DOCUMENTS AS ACCURATELY AS POSSIBLE WITH THE ARCHITECTURAL INFORMATION PROVIDED. DUE TO LACK OF ACCURATE AND AND COMPLETE DIMENSIONED ARCHITECTURAL PLANS, OWNER UNDERSTANDS THAT ADJUSTMENTS TO THE FINAL LOCATIONS OF EQUIPMENT AND/OR FURNITURE PLACEMENT MAY BE REQUIRED AT THE OWNER'S EXPENSE DUE TO DISCREPANCIES BASED ON ACTUAL JOB SITE DIMENSIONS AND CONDITIONS.

7. REFER TO ARCHITECTURAL OR ENGINEER DRAWINGS FOR COMPLETE AND ACCURATE DIMENSIONS OF BUILDING STRUCTURE.

8. THESE CONTRACT DOCUMENTS AND THE INFORMATION THEY CONTAIN ARE THE PROPERTY OF CHARTER-HOUSE.

9. ALL CONTRACT DOCUMENTS MAY NOT BE COPIED, REPRODUCED, USED OR IMPLEMENTED IN ANY WAY, IN PART OR IN WHOLE, WITHOUT THE EXPRESS WRITTEN CONSENT OF CHARTER-HOUSE.

10. ANY UNAUTHORIZED USE OF THESE PLANS WILL RESULT IN PAYMENT DUE FOR SERVICES RENDERED BY CHARTER-HOUSE.

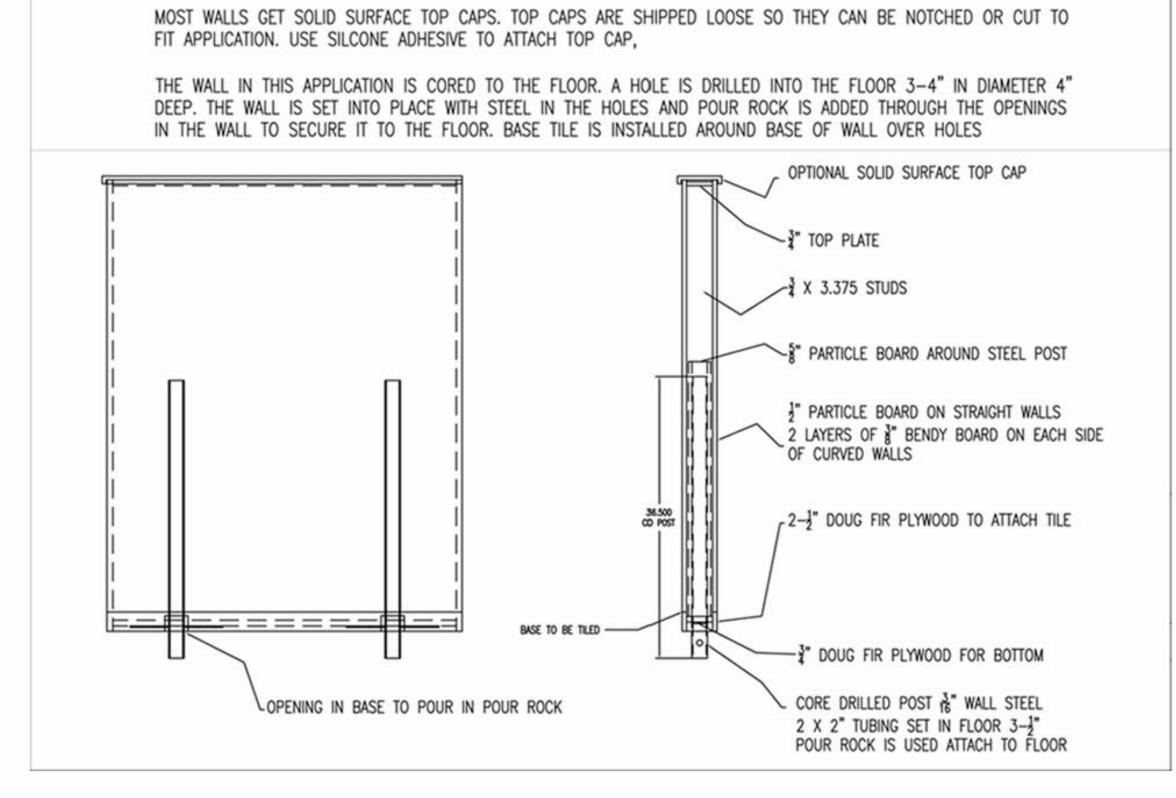
11. ANY DEVIATIONS FROM THESE DRAWINGS FOR ANY REASON SHALL NOT BE DONE WITHOUT CONSENT OF CHARTER-HOUSE IN ADVANCE, IN WRITING. CHARTER-HOUSE IS NOT RESPONSIBLE FOR DEVIATIONS, CHANGES, ADDITIONS, OR DELETIONS NOT REVIEWED AND APPROVED IN ADVANCE BY CHARTER-HOUSE.

12. THESE DOCUMENTS REFLECT EQUIPMENT ORDERED OF DATE SHOWN BELOW.

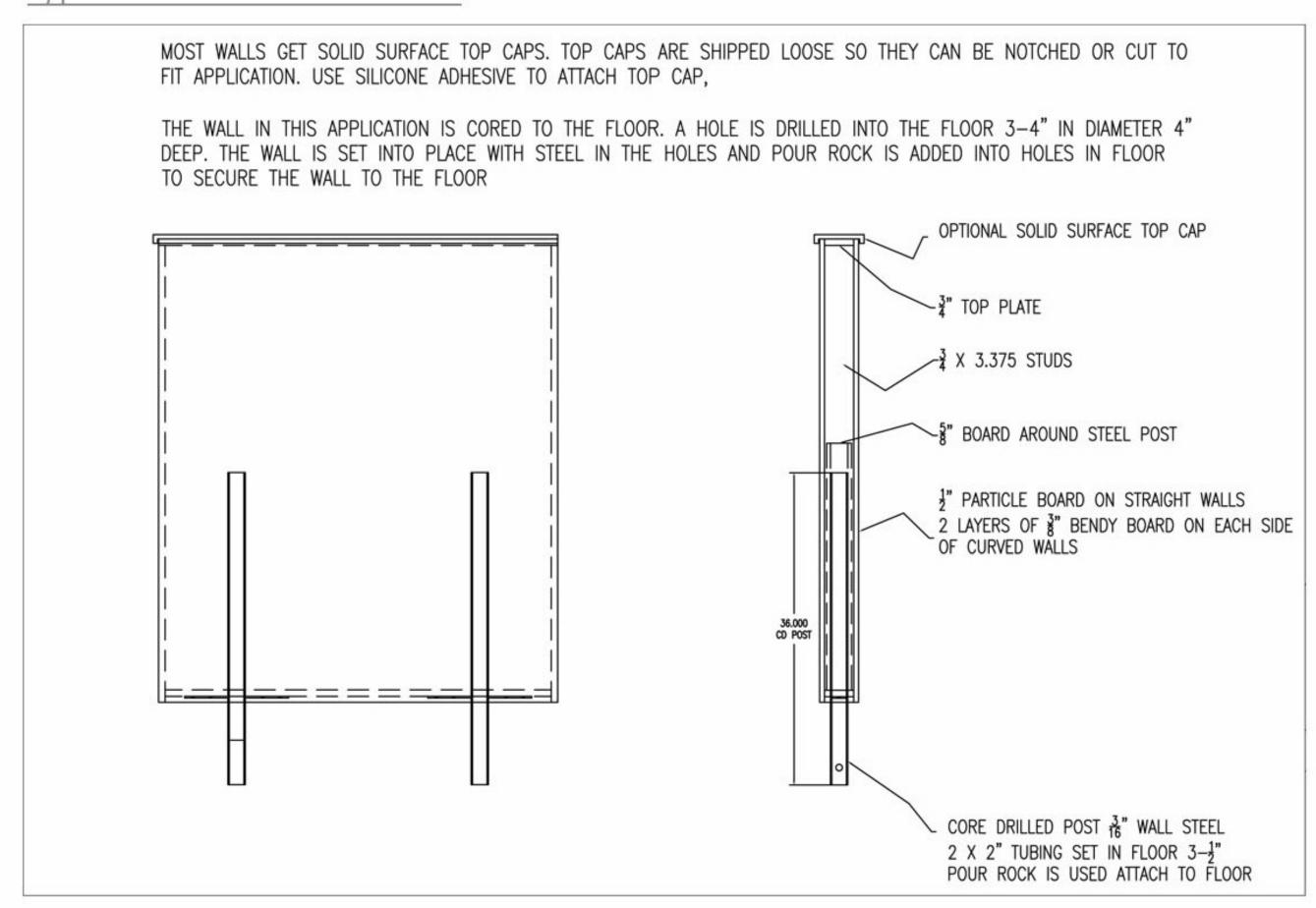
INSTALLATION INSTRUCTIONS

CHI-LITE DECOR

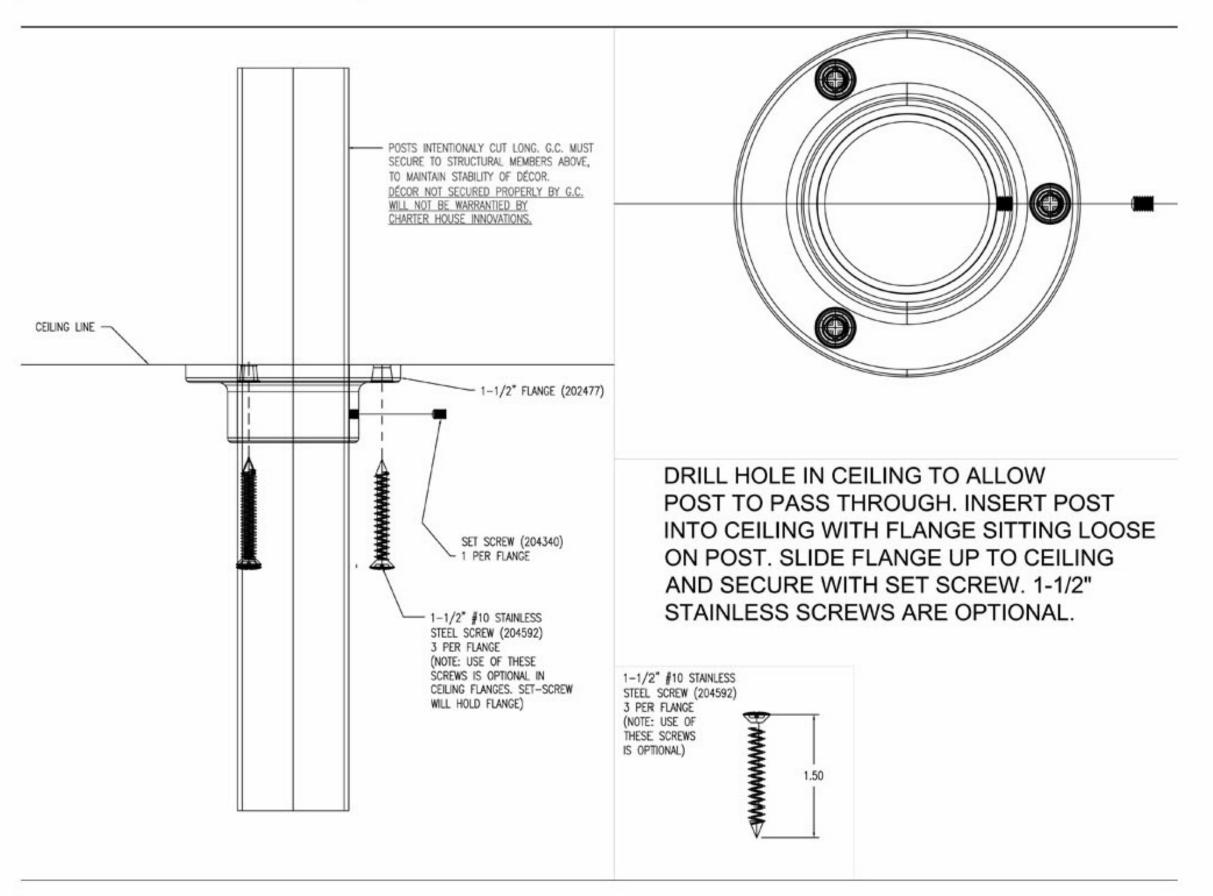
Typical Divider Wall: Base Tiled



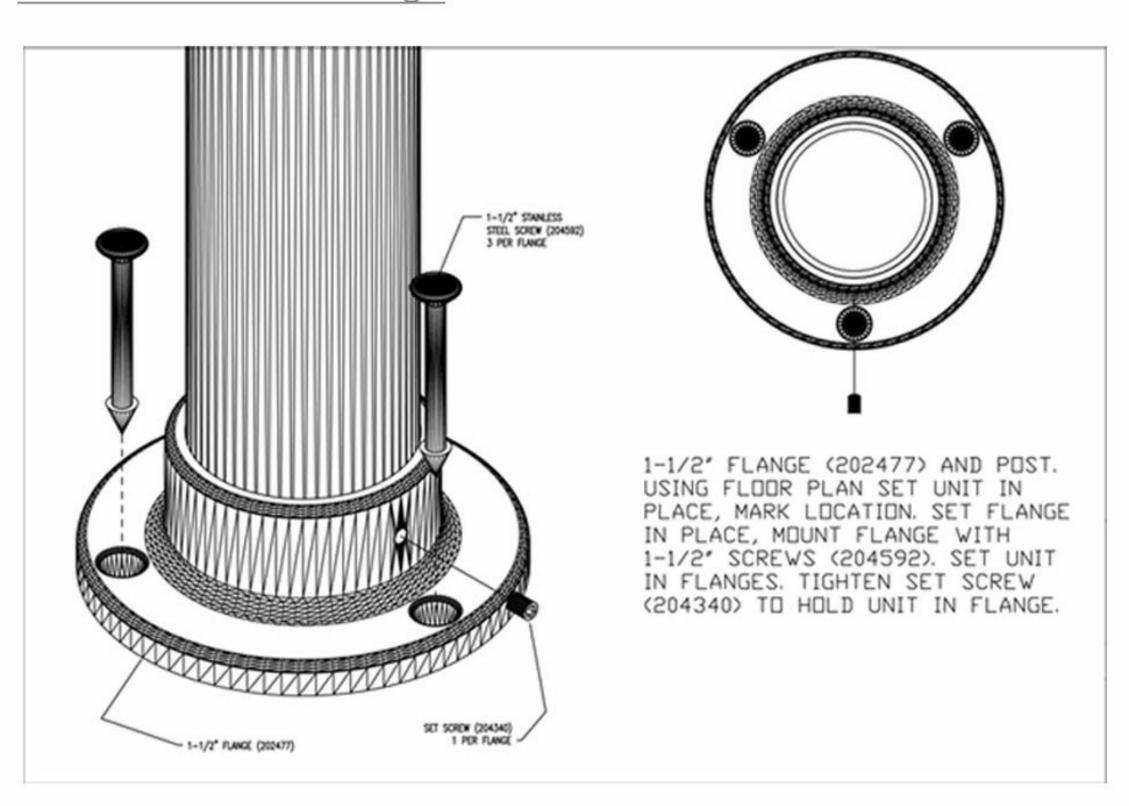
Typical Divider Wall: Raised



Ceiling Decor Flange



Decor/Divider Wall Flange





CHARTER HOUSE HOLDINGS, LLC 500 East 8th Street, Suite 1000 Holland, MI 49423-3715

Phone: 616.399.6000 Fax: 616.399.8396 www.gotochi.com

This drawing contains proprietary information BY CHi. Unauthorized use or reproduction is prohibited without expressed written consent of CHi.

IMPORTANT NOTES

. WRITTEN DIMENSIONS HAVE PRECEDENCE OVER SCALE IN ALL CASES.

2. THE GENERAL CONTRACTOR MUST VERIFY ALL BUILDING DIMENSIONS, EQUIPMENT, FURNITURE PLACEMENT, UTILITY LOCATIONS, AND CONDITIONS AT THE JOB SITE.

3. THE GENERAL CONTRACTOR MUST NOTIFY CHI OF ALL DISCREPANCIES AND/OR REQUIRED ADJUSTMENTS PRIOR TO STARTING WORK.

4. DO NOT SCALE OFF PLANS.

CALL YOUR CHI PROJECT MANAGER TO VERIFY ANY QUESTIONABLE DIMENSIONS (616) 399.6000

5. ALL DIMENSIONS ARE FOR DESIGN INTENT ONLY.

6. CHARTER-HOUSE HAS PREPARED THESE DOCUMENTS AS ACCURATELY AS POSSIBLE WITH THE ARCHITECTURAL INFORMATION PROVIDED. DUE TO LACK OF ACCURATE AND AND COMPLETE DIMENSIONED ARCHITECTURAL PLANS, OWNER UNDERSTANDS THAT ADJUSTMENTS TO THE FINAL LOCATIONS OF EQUIPMENT AND/OR FURNITURE PLACEMENT MAY BE REQUIRED AT THE OWNER'S EXPENSE DUE TO DISCREPANCIES BASED ON ACTUAL JOB SITE DIMENSIONS AND CONDITIONS.

7. REFER TO ARCHITECTURAL OR ENGINEER DRAWINGS FOR COMPLETE AND ACCURATE DIMENSIONS OF BUILDING

8. THESE CONTRACT DOCUMENTS AND THE INFORMATION THEY CONTAIN ARE THE PROPERTY OF CHARTER-HOUSE.

9. ALL CONTRACT DOCUMENTS MAY NOT BE COPIED, REPRODUCED, USED OR IMPLEMENTED IN ANY WAY, IN PART OR IN WHOLE, WITHOUT THE EXPRESS WRITTEN CONSENT OF CHARTER-HOUSE.

10. ANY UNAUTHORIZED USE OF THESE PLANS WILL RESULT IN PAYMENT DUE FOR SERVICES RENDERED BY CHARTER-HOUSE.

11. ANY DEVIATIONS FROM THESE DRAWINGS FOR ANY REASON SHALL NOT BE DONE WITHOUT CONSENT OF CHARTER-HOUSE IN ADVANCE, IN WRITING. CHARTER-HOUSE IS NOT RESPONSIBLE FOR DEVIATIONS, CHANGES, ADDITIONS, OR DELETIONS NOT REVIEWED AND APPROVED IN ADVANCE BY CHARTER-HOUSE.

12. THESE DOCUMENTS REFLECT EQUIPMENT ORDERED OF DATE SHOWN BELOW.

INSTALLATION INSTRUCTIONS

DIVIDER WALLS